

# PNP Silicon AF Transistors

#### **Features**

- · For AF driver and output stages
- · High collector current
- · Low collector-emitter saturation voltage
- · RoHS compliant package

#### **Mechanical Data**

- · Case: SOT-89 Molded plastic
- Epoxy: UL94V-O rate flame retardant

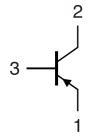
#### **Packing & Order Information**

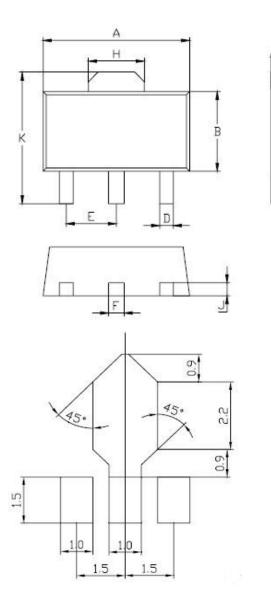
3,000/Reel



RoHS COMPLIANT

#### **Graphic symbol**





Dim	Min	Max
Α	4.5	4.7
В	2.3	2.7
С	1.5Ty	pical
D	0.35	0.55
E	1.4	1.6
F	0.4	0.6
Н	1.55	1.75
J	0.4Ty	pical
K	4.15	4.25



# PNP Silicon AF Transistors

### MAXIMUM RATINGS AND ELECTRICAL CHARACTERISTICS

Maximum Ratings (Tc=25°C unless otherwise noted)						
Symbol	Parameter	BCX51	BCX52	BCX53	Unit	
VCEO	Collector-Emitter Voltage	45 60 80		V		
VCBO	Collector-Base Voltage	45	60	100	V	
VEBO	Emitter-Base Voltage	5 5 5			V	
IC	Collector Current—Continuous	1			А	
ICM	Peak collector current, tp ≤ 10	1.5			А	
IB	Base current	100			mA	
IBM	Peak base current	200			mA	
Ptot	Total power dissipation, TS ≤ 120 °C	2			W	
TJ	Junction temperature	150			°C	
Tstg	Storage temperature	-65~+150			°C	

THERMAL CHARACTERISTICS					
Symbol	Characteristic	Max	Unit		
RthJS	Junction - soldering point	≤ 15	K/W		

Symbol	Parameter		MIN	TYP	MAX	UNIT
V(BR)CEO	Collector-Emitter Breakdown V oltage	BCX51	45			V
		BCX52	60			V
	(Ic=-10mAdc,IB=0)	BCX53	80			V
V(BR)CBO	Collector-Base Breakdown Voltage	BCX51	45			V
		BCX52	60			V
	(Ic=-10μAdc,IE=0)	BCX53	100			V
V(BR)EBO	Emitter-Base Breakdown Voltage (IE=-10µAdc,Ic=0)	BCX51	5			V
		BCX52	5			V
		BCX53	5			V
	Collector Cutoff Current V					V
ICBO	(VCB=-30v)				0.1	uA
	(VcB=-30Vdc,TA=150°C)				20	uA
	DC Current Gain	BCX51	25			
	(IC = 5 mA, VCE = 2 V)	BCX52	25			
HFE		BCX53	25			
	(IC = 150 mA, VCE = 2 V)	BCX51-53	40		250	
		hFE-grp.10	63	100	160	
		hFE-grp.16	100	160	250	



# PNP Silicon AF Transistors

DC CHARACTERISTICS							
Symbol	Parameter		MIN	TYP	MAX	UNIT	
HFE		BCX51	25				
	(IC = 500 mA, VCE = 2 V)	BCX52	25				
		BCX53	25				
VCE(sat)	Collector-Emitter Saturation Voltage				0.5	V	
	(IC = 500 mA, IB = 50 mA)				0.5		
VBE(on)	Base-Emitter Voltag				4.0	V	
	(IC = 500 mA, VCE = 2 V)				1.0	V	

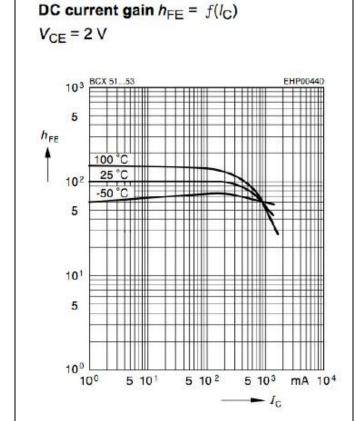
AC CHARACTERISTICS						
Symbol	Parameter	MIN	TYP	MAX	UNIT	
fT	Current-Gain-Bandwidth Product		125	MF	MHz	
	(Ic= -10mAdc,VCE= -5.0Vdc,f=100MHz)		125		1411 12	

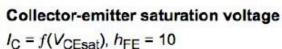
AC CHARACTERISTICS						
Туре	Marking	Pi	Package			
BCX51	AA	1=B	2=C	3=E	SOT89	
BCX51-10	AC	1=B	2=C	3=E	SOT89	
BCX51-16	AD	1=B	2=C	3=E	SOT89	
BCX52	AE	1=B	2=C	3=E	SOT89	
BCX52-10	AG	1=B	2=C	3=E	SOT89	
BCX52-16	AM	1=B	2=C	3=E	SOT89	
BCX53	AH	1=B	2=C	3=E	SOT89	
BCX53-10	AK	1=B	2=C	3=E	SOT89	
BCX53-16	AL	1=B	2=C	3=E	SOT89	

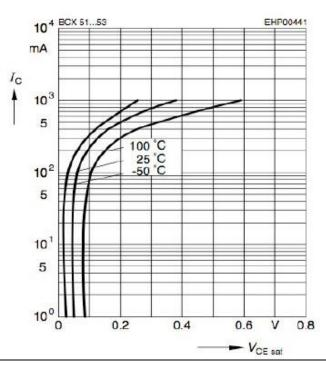


### PNP Silicon AF Transistors

#### ■RATINGS AND CHARACTERISTIC CURVES

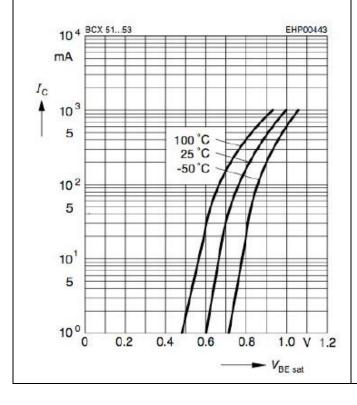




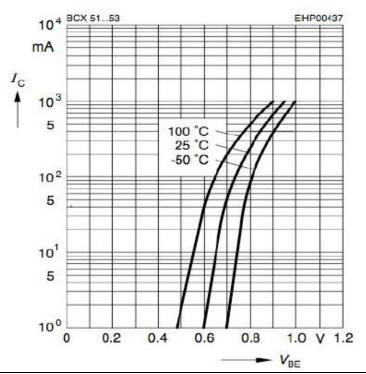


### Base-emitter saturation voltage

$$I_{\rm C} = f(V_{\rm BEsat}), h_{\rm FE} = 10$$




# Collector current $I_C = f(V_{BE})$

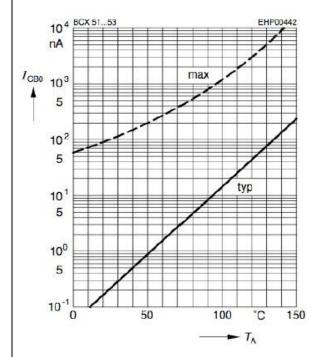




#### **PNP Silicon AF Transistors**

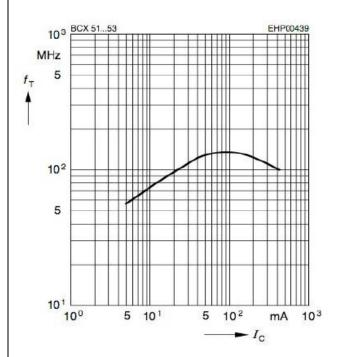
#### ■RATINGS AND CHARACTERISTIC CURVES





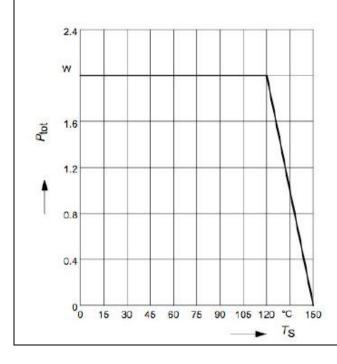
Total power dissipation  $P_{\text{tot}} = f(T_{S})$ 

### Transition frequency $f_T = f(I_C)$

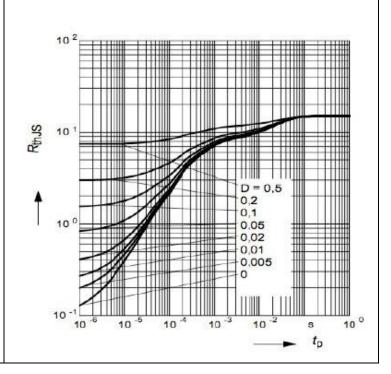


Permissible Pulse Load  $R_{thJS} = f(t_p)$ 

## Total power dissipation $P_{tot} = f(T_S)$



# Permissible Pulse Load $R_{thJS} = f(t_p)$





**PNP Silicon AF Transistors** 

#### **Disclaimer**

ALL PRODUCT, PRODUCT SPECIFICATIONS AND DATA ARE SUBJECT TO CHANGE WITHOUT NOTICE TO IMPROVE RELIABILITY, FUNCTION OR DESIGN OR OTHERWISE. Bruckewell Technology Inc., its affiliates, agents, and employees, and all persons acting on its or their behalf (collectively, "Bruckewell"), disclaim any and all liability for any errors, inaccuracies or incompleteness contained in any datasheet or in any other disclosure relating to any product. Bruckewell makes no warranty, representation or guarantee regarding the suitability of the products for any particular purpose or the continuing production of any product. To the maximum extent permitted by applicable law, Bruckewell disclaims

- (i) Any and all liability arising out of the application or use of any product.
- (ii) Any and all liability, including without limitation special, consequential or incidental damages.
- (iii) Any and all implied warranties, including warranties of fitness for particular purpose, non-infringement and merchantability.

Statements regarding the suitability of products for certain types of applications are based on Bruckewell's knowledge of typical requirements that are often placed on Bruckewell products in generic applications.

Such statements are not binding statements about the suitability of products for a particular application. It is the customer's responsibility to validate that a particular product with the properties described in the product specification is suitable for use in a particular application. Parameters provided in datasheets and/or specifications may vary in different applications and performance may vary over time.

Product specifications do not expand or otherwise modify Bruckewell's terms and conditions of purchase, including but not limited to the warranty expressed therein.